MediGuide New Technology Assessment (NTA)

Elisabethinen Linz



Stefan Hüttenberger

Status NTA (1) October 2012

n=87 procedures using MediGuide

- 30 procedures including ablation catheter (Safire Duo MG, Cool Path Duo MB)
 - 19 Atrial Fibrillation
 - 5 VTs
 - 4 Atrial Flutter
 - 2 WPW



First AF Procedure Safire Duo MediGuide enabled July 2012



Stefan Hüttenberger

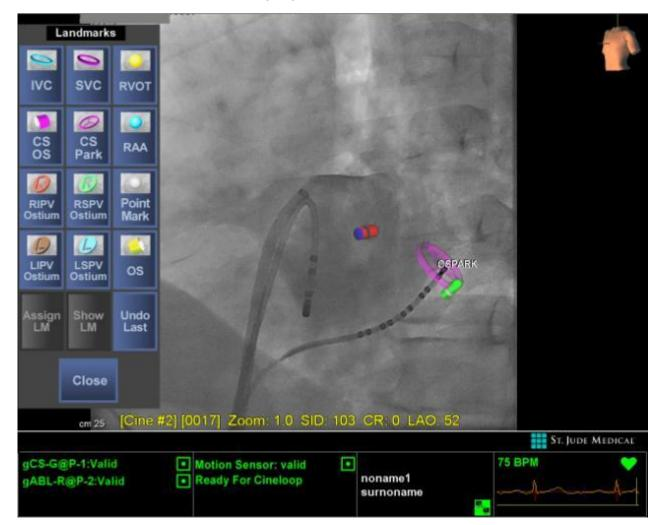
AF Procedure (1)



Atriography of left atrium in AP Projection – Contrast Agent applied through transseptal sheath



AF Procedure (2)



Atriography of left atrium in LAO projection

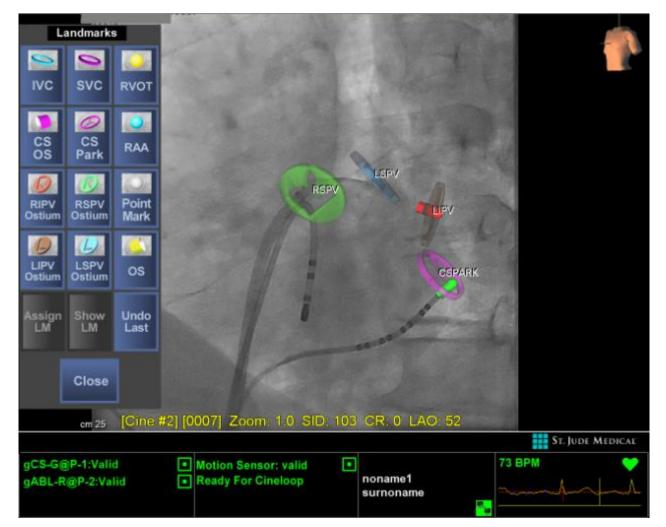


AF Procedure – Marker (1)





AF Procedure – Marker (2)





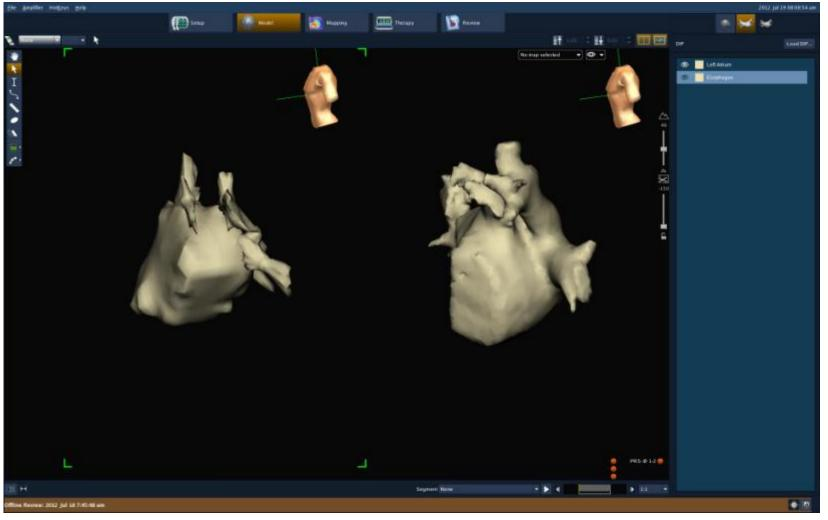
Model – Safire (1)



Model Points taken with Safire only



Model – Safire (2)





Model – Safire (3)





AF Procedure – Summary

- Procedure Duration: 155min
- Total Fluoro Time: 4,1min
 - Catheter Positioning: 0,6min (Biplane Mode)
 - Transseptal Puncture: 1,4min (Biplane Mode)
 - Geometry Creation: 0,7min
 - Ablation: 1,4min
- Total Dosage: 3631,1 µGym² (NTA Settings: 15F/s)

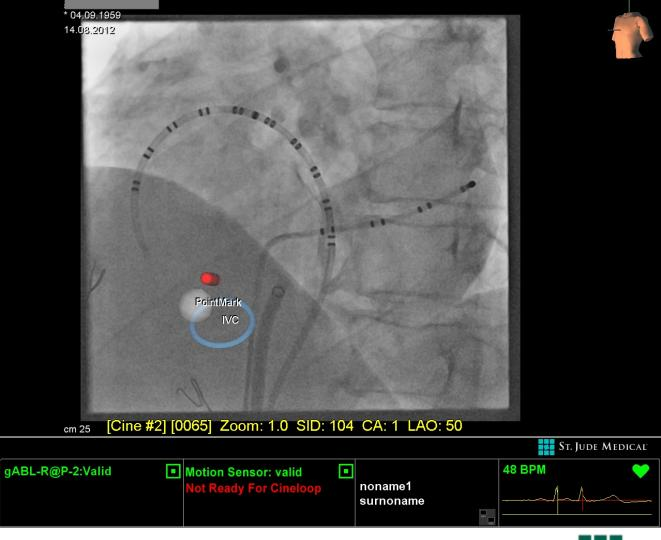


Atrial Fibrillation

* 1 <mark>4.06.1952</mark> 04.10.2012		Ne	on compensated Cineloop Selected
cm 25 [C	ine #13] [0026] Zoom: 1.0 SIE	D: 105 CR: 0 LAO:	58 St. Jude Medicat
gABL-R@P-2:Valid	 Motion Sensor: valid Ready For Cineloop 	noname1 surnoname	79 BPM 🔶



Atrial Flutter



Point Mark = TV annulus



LVT - Geometry

