

Torino, IT October 2017



### 5 Important Trials in Ischemic Heart Disease in the Last Year

Malcolm R. Bell, MBBS, FRACP Chair, Division Ischemic Heart Disease and CICU Mayo Clinic, MN, USA

### Conflicts and disclosures – none









## The NEW ENGLAND JOURNAL of MEDICINE

ESTABLISHED IN 1812

DECEMBER 8, 2016

VOL. 375 NO. 23

### Everolimus-Eluting Stents or Bypass Surgery for Left Main Coronary Artery Disease

G.W. Stone, J.F. Sabik, P.W. Serruys, C.A. Simonton, P. Généreux, J. Puskas, D.E. Kandzari, M.-C. Morice, N. Lembo, W.M. Brown III, D.P. Taggart, A. Banning, B. Merkely, F. Horkay, P.W. Boonstra, A.J. van Boven, I. Ungi, G. Bogáts, S. Mansour, N. Noiseux, M. Sabaté, J. Pomar, M. Hickey, A. Gershlick, P. Buszman, A. Bochenek, E. Schampaert, P. Pagé, O. Dressler, I. Kosmidou, R. Mehran, S.J. Pocock, and A.P. Kappetein, for the EXCEL Trial Investigators\*

### **EXCEL** results

Endpoint	PCI	CABG	Non Inferior	Superior
Primary: Death, CVA or MI - 3 years	15.4%	14.7%	Yes	No
Secondary: Death, CVA or MI - 30 days	4.9%	7.9%	Yes	Yes
Death, CVA, MI or revascularization - 3 years	23.1%	19.1%	Yes	No



Stone GW: NEJM 2016

### EXCEL – noteworthy observations

Largest ULMCA trial

Best 2G DES – ST in 0.7%

Optimal surgical procedures

Arterial conduits, off pump etc

30% had diabetes mellitus

Large periprocedural MI counted for PCI and CABG

SYNTAX Score not discriminatory









### THE LANCET

Percutaneous coronary angioplasty versus coronary artery bypass grafting in treatment of unprotected left main stenosis (NOBLE): a prospective, randomised, open-label, non-inferiority trial

Timo Mäkikallio, Niels R Holm, Mitchell Lindsay, Mark S Spence, Andrejs Erglis, Ian B A Menown, Thor Trovik, Markku Eskola, Hannu Romppanen, Thomas Kellerth, Jan Ravkilde, Lisette O Jensen, Gintaras Kalinauskas, Rikard B A Linder, Markku Pentikainen, Anders Hervold, Adrian Banning, Azfar Zaman, Jamen Cotton, Erlend Eriksen, Sulev Margus, Henrik T Sørensen, Per H Nielsen, Matti Niemelä, Kari Kervinen, Jens F Lassen, Michael Maeng, Keith Oldroyd, Geoff Berg, Simon J Walsh, Colm G Hanratty, Indulis Kumsars, Peteris Stradins, Terje K Steigen, Ole Fröbert, Alastair N J Graham, Petter C Endresen, Matthias Corbascio, Olli Kajander, Uday Trivedi, Juha Hartikainen, Vesa Anttila, David Hildick-Smith, Leif Thuesen, Evald H Christiansen, for the NOBLE study investigators\*

### **NOBLE** results

Endpoint	PCI	CABG	Non Inferior	Inferior
Primary: Death, CVA, MI, revascularization - 3 years	29%	19%	No	Yes
Death* MI Revascularization CVA* ST or symptomatic graft occlusion*	12% 7% 16% 5% 3%	9% 2% 10% 2% 4%	* P = NS	



### **NOBLE** results

Endpoint	PCI	CABG	Non Inferior	Inferior
Primary: Death, CVA, MI, revascularization - 3 years	29%	19%	No	Yes
Death* MI Revascularization CVA* ST or symptomatic graft occlusion*	12% 7% 16% 5% 3%	9% 2% 10% 2% 4%	* P = NS	



### NOBLE – noteworthy observations

Composite EP included repeat revascularization Primary endpoint timing changed (event rate low) 1G DES in 11%; BES 89% with ST in 3% Optimal CABG techniques – not quite? No routine check for periprocedural MI Perplexing stroke rate in PCI – play of chance? SYNTAX Score not discriminatory



### 2 Good Options for uLMCA Revascularization

Improved immediate and long term PCI results

Longer follow-up required ... trade-off of fewer early for more later events with PCI?

Challenges CABG as default revascularization option

"...majority of patients with unprotected left main coronary artery disease....can now be managed equally well by means of two strategies of revascularization if carried out by expert, experienced teams..." (Braunwald E)\*







### **Current practice and guidelines**

CABG preferred over PCI
PCI class IB in Europe
PCI class IIA in USA







#### ORIGINAL ARTICLE

### Bioresorbable Scaffolds versus Metallic Stents in Routine PCI

Joanna J. Wykrzykowska, M.D., Ph.D., Robin P. Kraak, M.D., Sjoerd H. Hofma, M.D., Ph.D., Rene J. van der Schaaf, M.D., Ph.D., E. Karin Arkenbout, M.D., Ph.D., Alexander J. IJsselmuiden, M.D., Ph.D., Joëlle Flias, M.D., Ivo M. van Dongen, M.D., Ruben Y.G., Tijssen, M.D.

# Stent thrombosis almost 4x higher with Bioresorbable Scaffold versus Metallic EES



### Primer on Coronary Stent Technology

Stent scaffold

Co-Chromium (permanent)

Poly (L-lactide) (bioresorbable)

Polymer which elutes the active drug Durable or bioresorbable

Polymer-free - passive

Antiproliferative drug e.g. everolimus



### Bioresorbable Vascular Scaffold (BVS)

Stent scaffold poly (L-lactide) (bioresorbable)

Polymer bioresorbable

Eluted drug everolimus



## Comparison of an everolimus-eluting bioresorbable scaffold with an everolimus-eluting metallic stent for the treatment of coronary artery stenosis (ABSORB II): a 3 year, randomised, controlled, single-blind, multicentre clinical trial



Patrick W Serruys, Bernard Chevalier, Yohei Sotomi, Angel Cequier, Didier Carrié, Jan J Piek, Ad J Van Boven, Marcello Dominici, Dariusz Dudek, Dougal McClean, Steffen Helqvist, Michael Haude, Sebastian Reith, Manuel de Sousa Almeida, Gianluca Campo, Andrés Iñiguez, Manel Sabaté, Stephan Windecker, Yoshinobu Onuma

#### Summary

Background No medium-term data are available on the random comparison between everolimus-eluting Lancet 2016; 388: 2479-91 bioresorbable vascular scaffolds and everolimus-eluting metallic stents. The study aims to demonstrate two Published Online

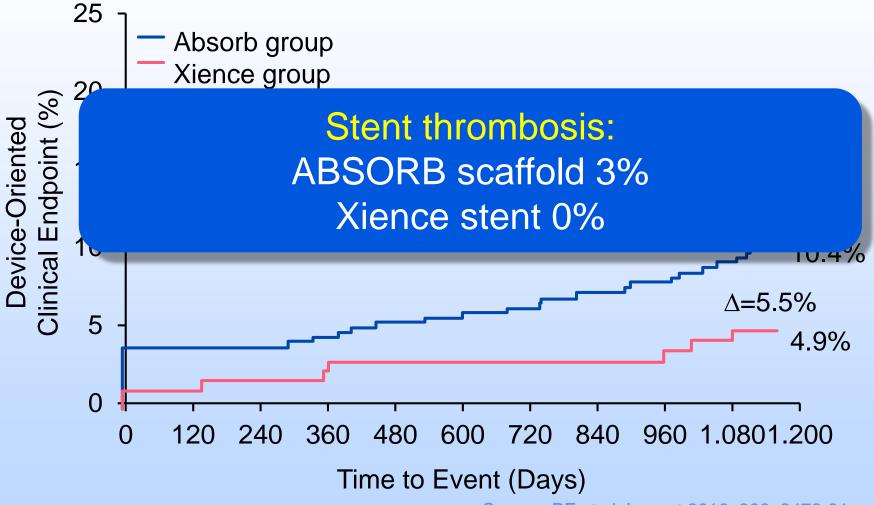
## Failed to meet co-primary endpoints of superior vasomotor function and non-inferior late lumen loss compared to metallic EES (Xience)

late luminal loss, non-inferiority was tested using a one-sided asymptotic test, against a non-inferiority margin of 0.14 mm. The trial is registered at ClinicalTrials.gov, number NCT01425281.

University Hôspital, Barcelona Spain (A Cequier MD); Hopital de Rangueil, Toulouse, France



## ABSORB II Device-Oriented Clinical Endpoints





Serruys PF et al: Lancet 2016; 388: 2479-91

### 2-year results of ABSORB III

Abbott's pivotal trial for US premarket approval In 2015, 1-year results had shown non inferiority\*

Results: Xience DES superior to BVS

Target vessel failure and MI

Numerically more cardiac death and TLR

Numerically more device thrombosis





### AIDA – Main results at 2 years

Endpoint	Scaffold	Metallic EES	Non Inferior
Primary: Target vessel failure*	11.7%	10.7%	Yes
Safety: Definite device thrombosis	3.5%	0.9%	HR 3.87 (p<0.001)

<sup>\*</sup>Cardiac death, target vessel MI, target vessel revascularization









#### ORIGINAL ARTICLE

## Antiinflammatory Therapy with Canakinumab for Atherosclerotic Disease

P.M. Ridker, B.M. Everett, T. Thuren, J.G. MacFadyen, W.H. Chang, C. Ballantyne, F. Fonseca, J. Nicolau, W. Koenig, S.D. Anker, J.J.P. Kastelein, J.H. Cornel, P. Pais,

3 months led to a significantly lower rate of recurrent cardiovascular events than placebo, independent of lipid-level lowering



Ridker PM: NEJM 2017

### Inflammation and atherothrombosis

Role for inflammation well documented

Lack evidence demonstrating lower CV events by decreasing vascular inflammation, independent of lipid-lowering (statins)

### Canakinumab:

Human monoclonal Ab inhibits interleukin-1β

Lowers interleukin-6 and CRP

Does not lower LDL-C



### **CANTOS** results

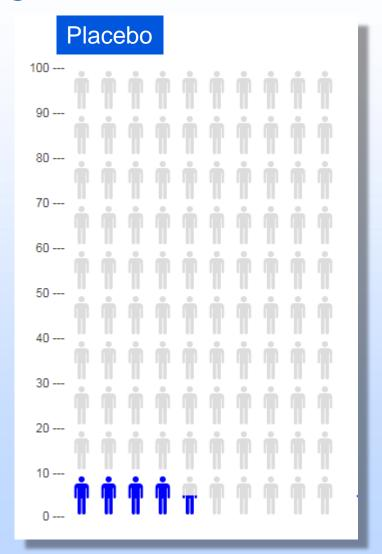
### 10,061 pts with prior MI and elevated hsCRP

Endpoint (48 months)	Placebo	All doses	P value
Primary: MI, CV death or CVA	4.50%	3.95%	0.02
Secondary:  Primary + unstable angina leading to revascularization	5.13%	4.36%	0.003



Ridker PM: NEJM 2017

### Shared decision making Magnitude of treatment effect







## Proof of concept achieved but what are the clinical implications of CANTOS?

Modest effect but only by decreasing non fatal MI

Excess fatal infections and sepsis

Lower mortality from cancer

Cost in this population is prohibitive

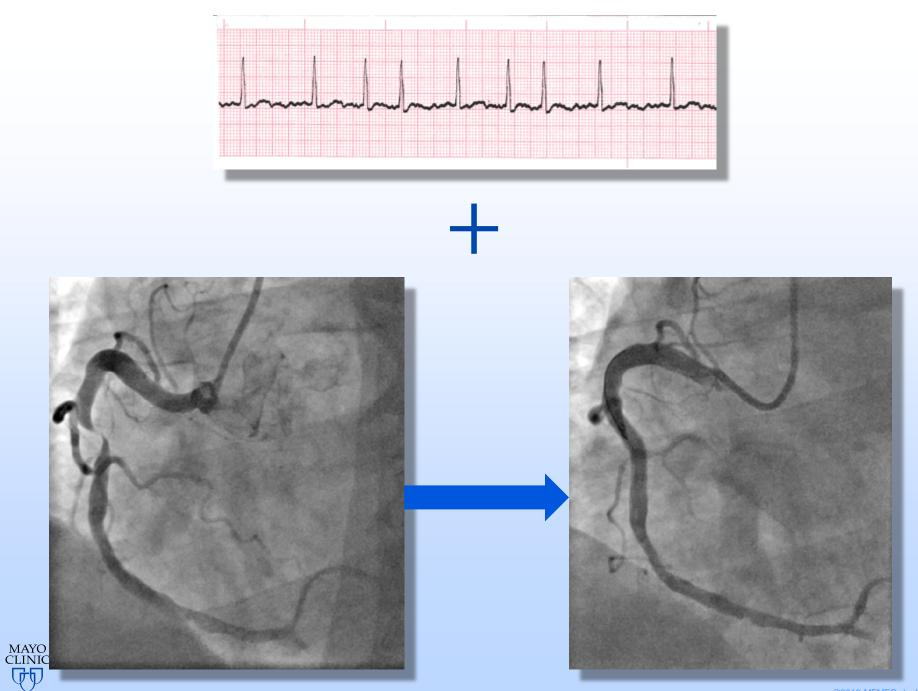
"...cannot justify its routine use in patients with prior MI..."

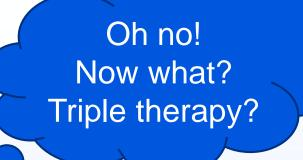
Harrington RA: NEJM 2017















## The NEW ENGLAND JOURNAL of MEDICINE

ESTABLISHED IN 1812

OCTOBER 19, 2017

VOL. 377 NO. 16

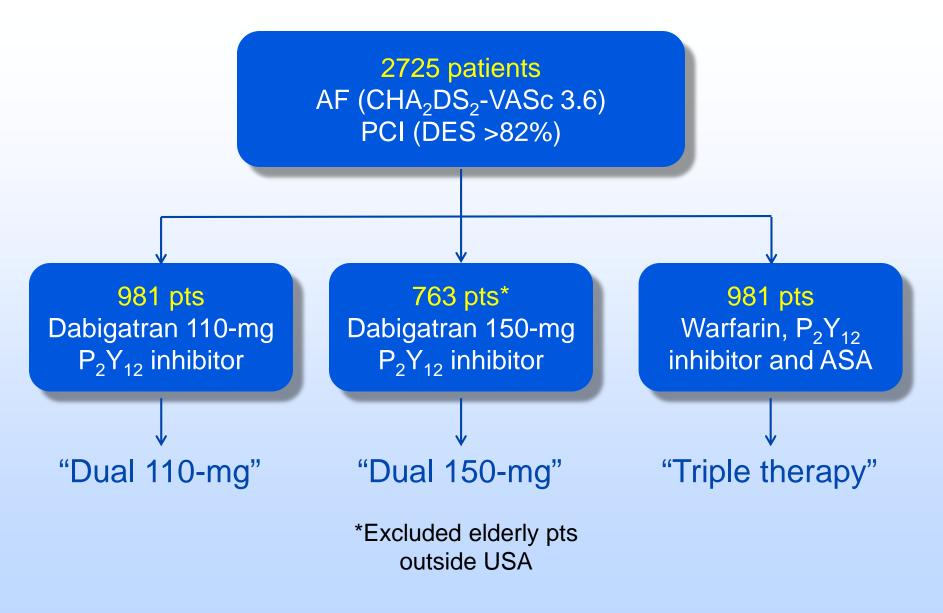
### Dual Antithrombotic Therapy with Dabigatran after PCI in Atrial Fibrillation

Christopher P. Cannon, M.D., Deepak L. Bhatt, M.D., M.P.H., Jonas Oldgren, M.D., Ph.D., Gregory Y.H. Lip, M.D.,

Patients with AF who had PCI, risk of major bleeding was significantly lower with dual therapy (dabigatran and a P<sub>2</sub>Y<sub>12</sub> inhibitor) compared to triple therapy.

Adverse ischemic events were similar.







Cannon CP: NEJM 2017

### RE-DUAL results at 14 months

Endpoint	Dual	Dual	Triple	Non
	110-mg	150-mg	therapy	inferior
Primary: Major bleeding	15.4%	20.2%	26.9%	Yes
Efficacy: Composite	13.7%		13.4%	Yes
CVA	1.7%	1.2%	1.2%	
Def stent thrombosis	1.5%	1.0%	0.9%	



### Commentary

Results consistent with 2 prior trials

Dropping ASA results in significant lower risk of major bleeding

No signal of increase in ischemic events

Strongly consider avoiding triple therapy in patients with AF who undergo PCI with DES

Majority were on clopidogrel, not ticagrelor

Ideal combination not known





bell.malcolm@mayo.edu