

NOAC in the Real World

Francesco Dentali

Dipartimento di Medicina e Chirurgia

Università dell'Insubria, Varese

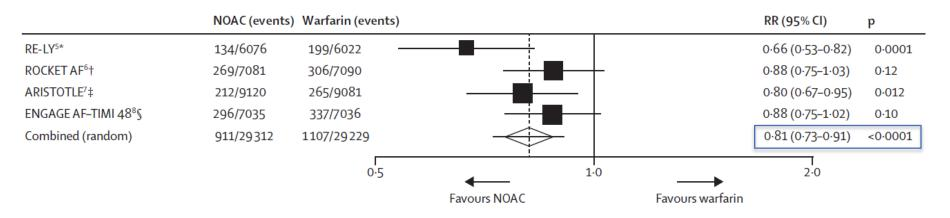
Conflitti di Interesse

Letture Protocolli di Ricerca Advisory Boards

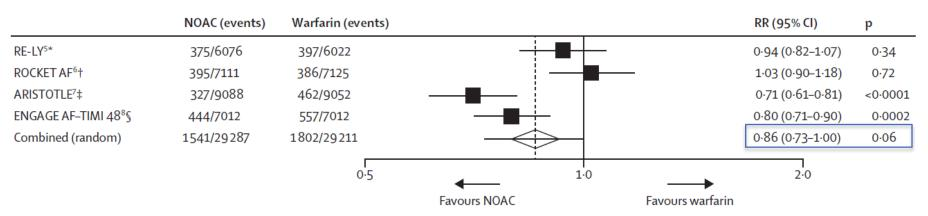
- Bayer
- BMS/Pfizer
- Boehringer
- Daiichi Sankyo
- Sanofi
- Alfa Wasserman
- |L

Comparison of the efficacy and safety of new oral anticoagulants with warfarin in patients with atrial fibrillation: a meta-analysis of randomised trials

Stroke or SE

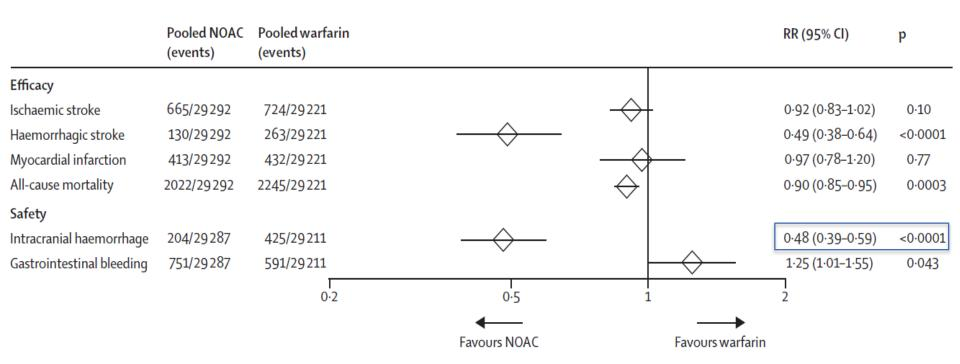


Major Bleeding



Comparison of the efficacy and safety of new oral anticoagulants with warfarin in patients with atrial fibrillation: a meta-analysis of randomised trials

Other endpoints



Unpredictable response

Narrow therapeutic window (INR range 2-3)

Routine coagulation monitoring

Frequent dose adjustments

Warfarin
therapy has
several
limitations that
make it difficult
to use in
practice

Slow onset/offset of action

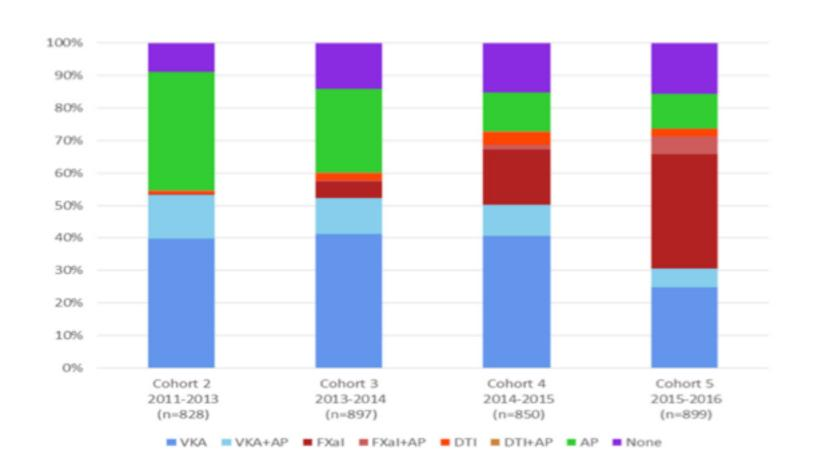
Numerous food-drug interactions

Numerous drug-drug interactions

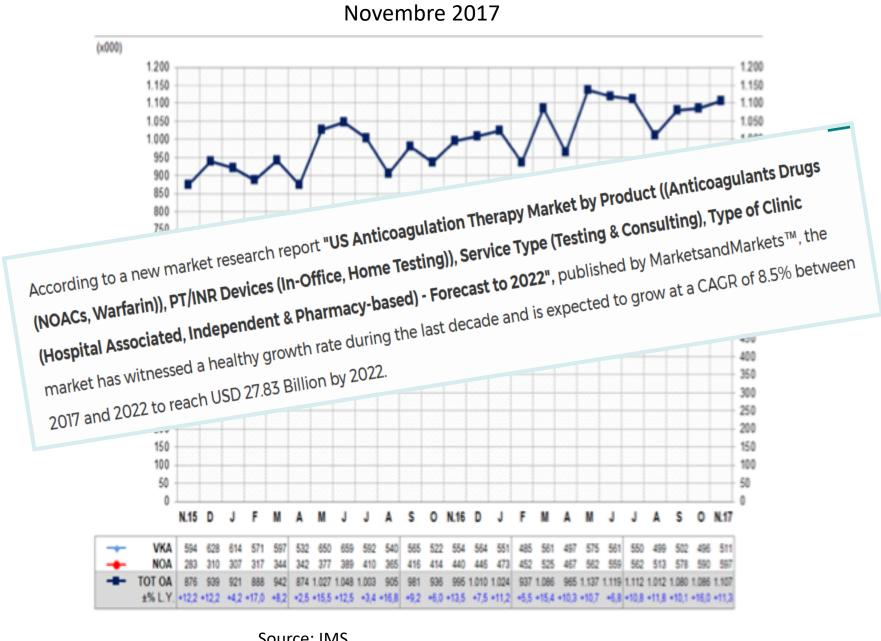
Risk of Bleeding Complications

- Warfarin was #1 in 2003 and 2004 in the number of mentions of "deaths for drugs causing adverse effects in therapeutic use"
- Warfarin caused 6% of the 702,000 ADEs treated in the ED/year; 17% required hospitalization

BMJ Open Temporal trends in antithrombotic treatment of real-world UK patients with newly diagnosed atrial fibrillation



ITALY OA Unfactored Market: VKA vs NOA Pack EQ (RETAIL, HOSPITAL & DPC – MONTHLY Data) Novembre 2017



Source: IMS

Differences Between Clinical Trials and Real-Life Settings



Clinical trial

- Strict inclusion and exclusion criteria
- Strict study protocol
- Objectively adjudicated event rates



Real life

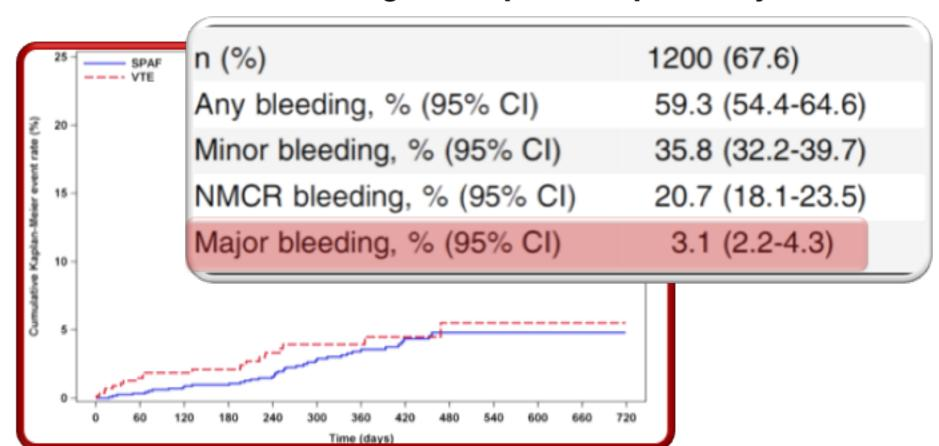
- Unselected patient population
- Dose recommendations only
- Over- and under-reporting of events

Limitations of well conducted phase 3 RCTs

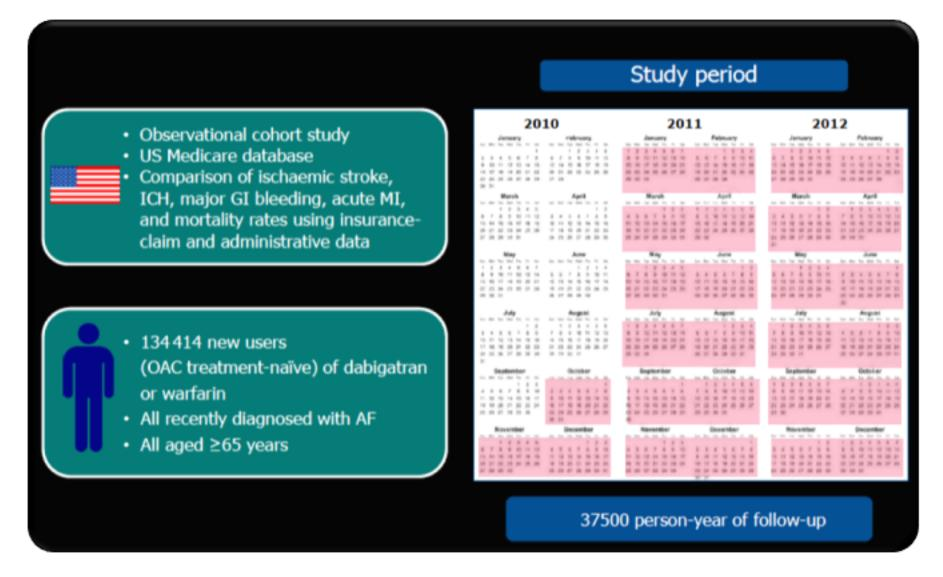
- Unintended adverse events (UAEs) are unlikely to be revealed during phase III trials because the usual sample sizes of such studies and even the entire new drug application may range from hundreds to only a few thousand patients.
- Phase III trials also are not useful for detecting UAEs that occur only after long-term therapy because of insufficient length of follow-up time

Rates, management, and outcome of rivaroxaban bleeding in daily care: results from the Dresden NOAC registry

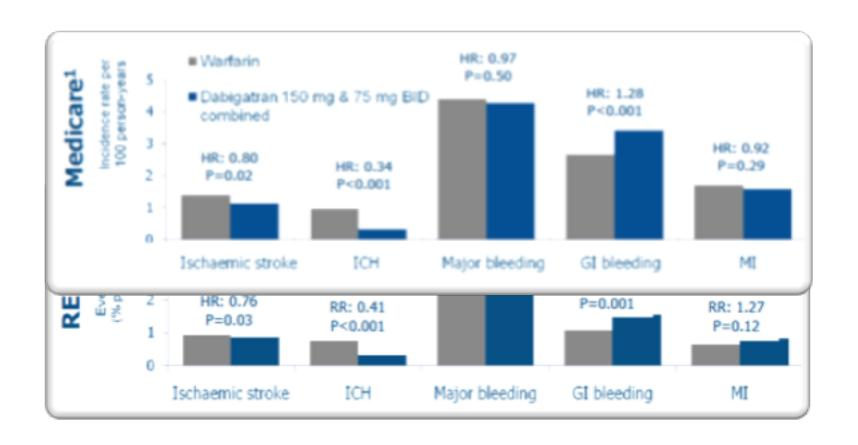
Bleeding rates per 100 patient-years



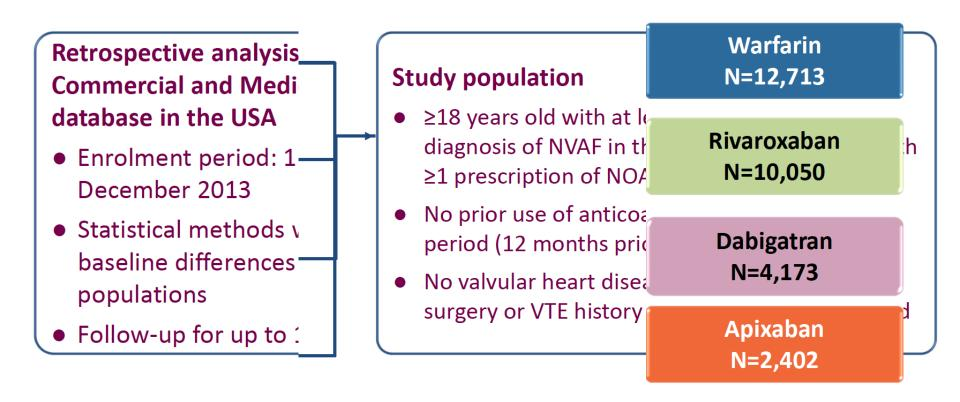
Cardiovascular, Bleeding, and Mortality Risks in Elderly Medicare Patients Treated With Dabigatran or Warfarin for Nonvalvular Atrial Fibrillation



Cardiovascular, Bleeding, and Mortality Risks in Elderly Medicare Patients Treated With Dabigatran or Warfarin for Nonvalvular Atrial Fibrillation



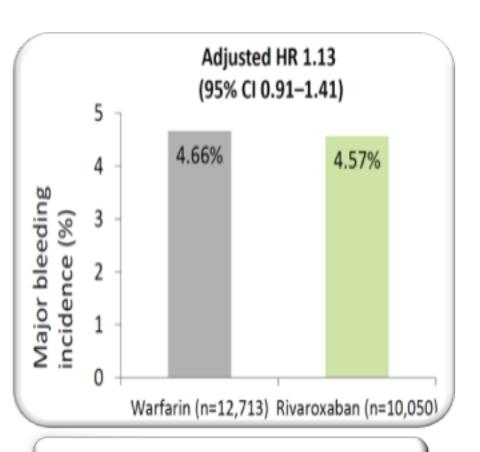
US retrospective real-world database research (MarketScan® commercial & Medicare supplemental database)



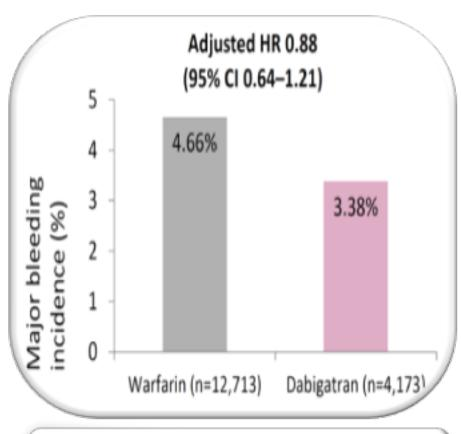
US retrospective real-world database research (MarketScan® commercial & Medicare supplemental database)

Characteristic	Apixaban (N=2,402)	Dabigatran (N=4,173)	Rivaroxaban (N=10,050)	Warfarin (N=12,713)	p value*
Age, mean (SD)	69.34 (12.33)	66.83 (12.17)	67.33 (12.25)	72.53 (11.88)	<0.0001
CHADS ₂ Score, mean (SD)	1.78 (1.21)	1.66 (1.19)	1.66 (1.20)	2.05 (1.26)	<0.0001
CHA ₂ DS ₂ .VASc Score, mean (SD)	2.83 (1.64)	2.58 (1.65)	2.62 (1.65)	3.22 (1.65)	<0.0001
Charlson Comorbidity Index (CCI),† mean (SD)	1.85 (1.98)	1.74 (1.97)	1.79 (2.04)	2.37 (2.33)	<0.0001

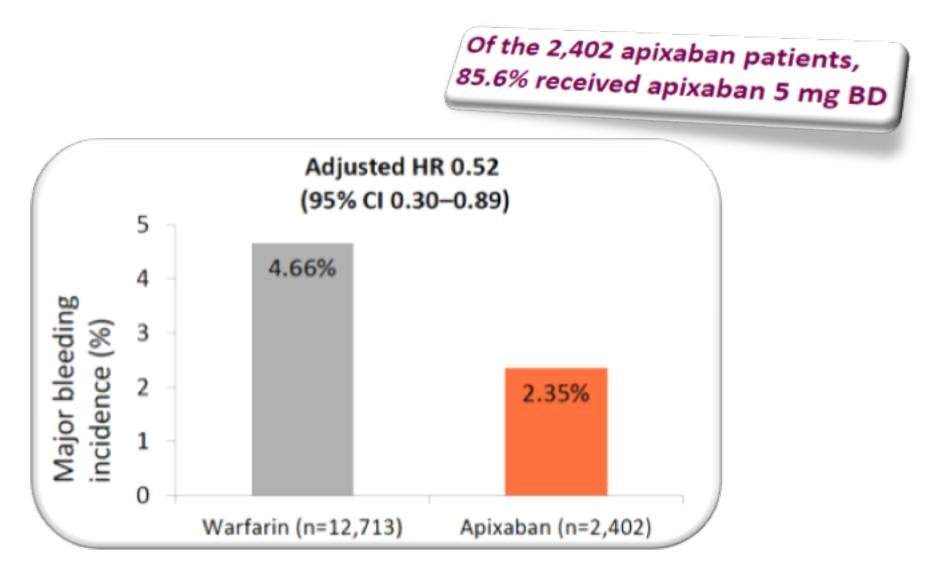
US retrospective real-world database research (MarketScan® commercial & Medicare supplemental database)



Of the 10,050 rivaroxaban patients, 80.3% received rivaroxaban 20 mg OD

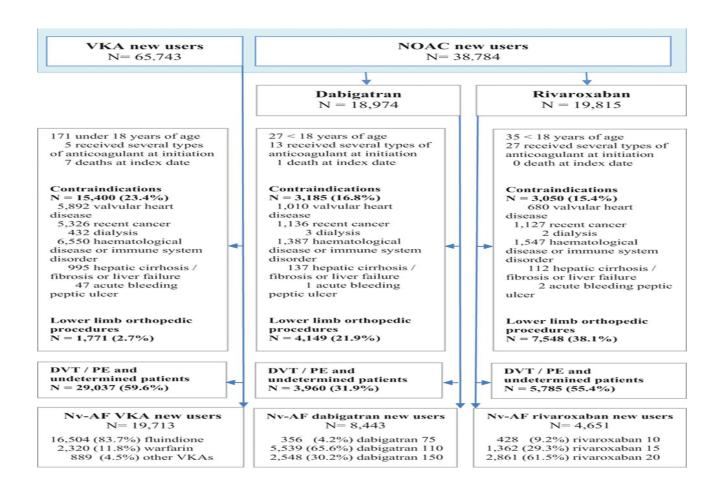


Of the 4,173 dabigatran patients, 90.3% received dabigatran 150 mg BD† US retrospective real-world database research (MarketScan® commercial & Medicare supplemental database)



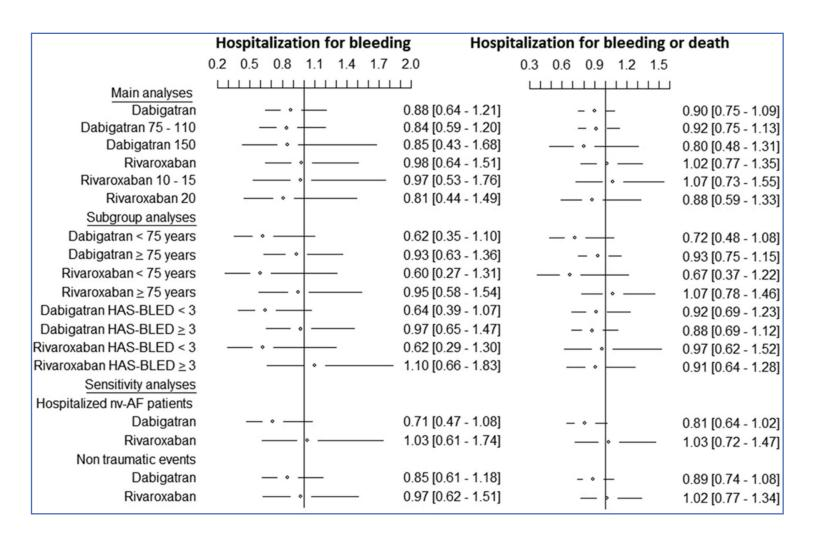
Un farmaco è superiore all'altro?

Dati dei registri Rivaroxaban vs Dabigatran



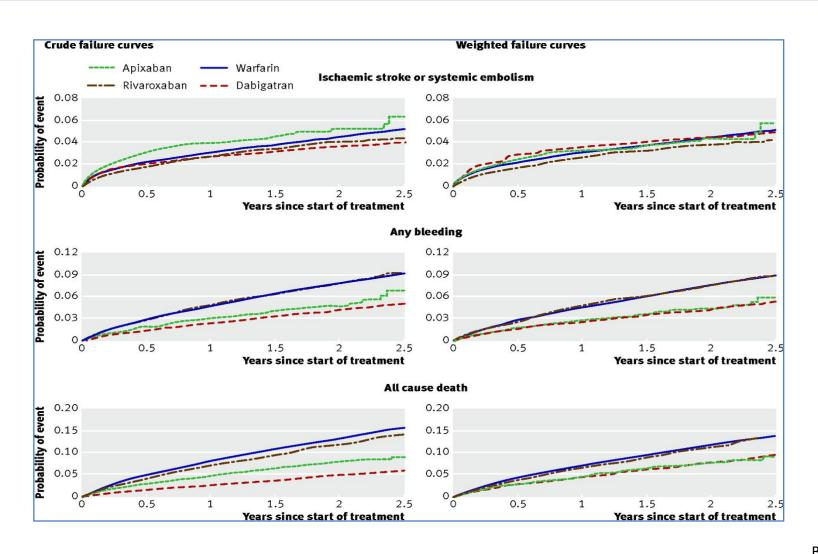
French National Database

Hospitalization for MB (after PSM)



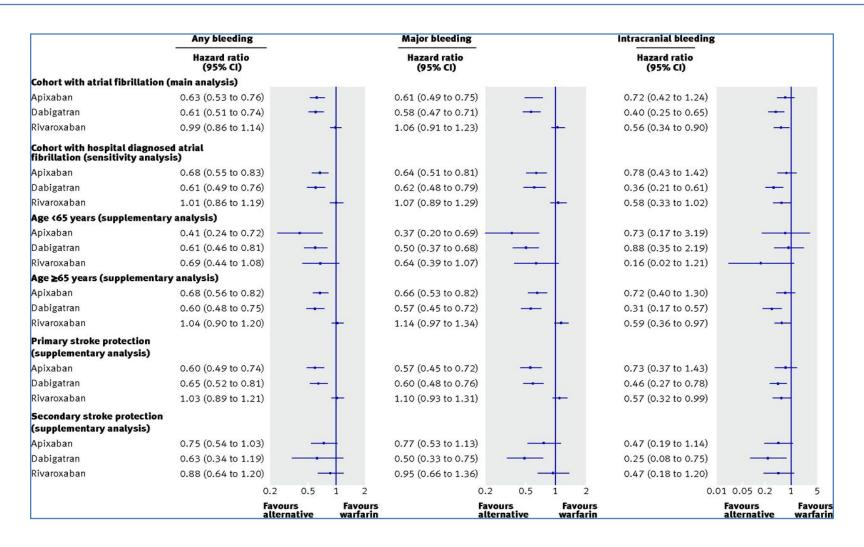
Comparative effectiveness and safety of non-vitamin K antagonist oral anticoagulants and warfarin in patients with atrial fibrillation: propensity weighted nationwide cohort study

Torben Bjerregaard Larsen, 1,2 Flemming Skjøth, 2,3 Peter Brønnum Nielsen, 2 Jette Nordstrøm Kjældgaard, 2 Gregory Y H Lip^{2,4}



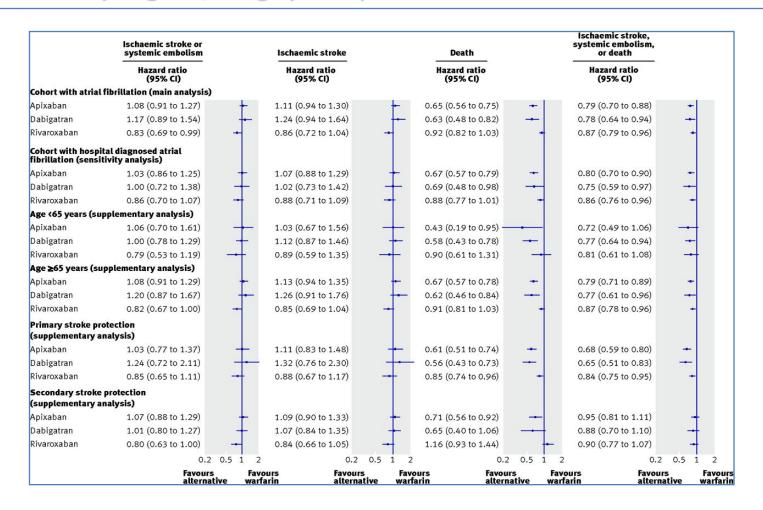
Comparative effectiveness and safety of non-vitamin K antagonist oral anticoagulants and warfarin in patients with atrial fibrillation: propensity weighted nationwide cohort study

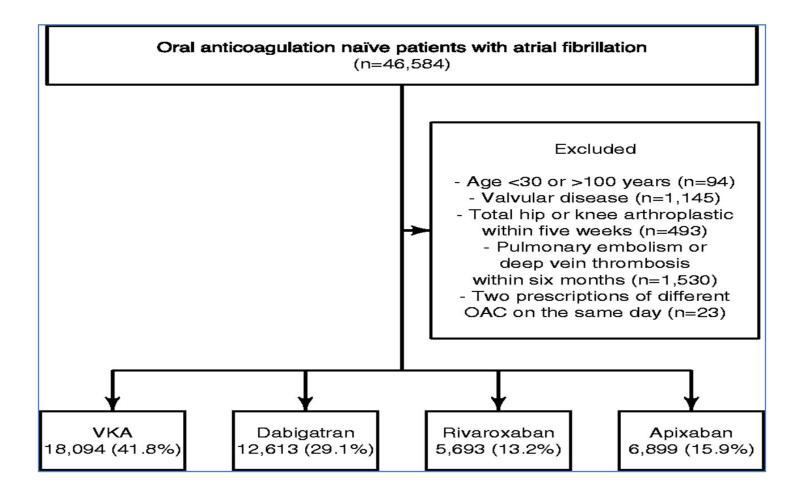
Torben Bjerregaard Larsen,^{1,2} Flemming Skjøth,^{2,3} Peter Brønnum Nielsen,² Jette Nordstrøm Kjældgaard,² Gregory Y H Lip^{2,4}



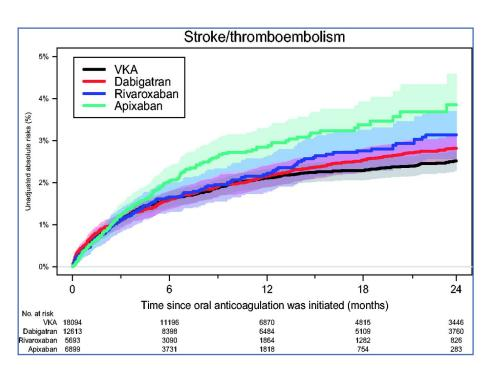
Comparative effectiveness and safety of non-vitamin K antagonist oral anticoagulants and warfarin in patients with atrial fibrillation: propensity weighted nationwide cohort study

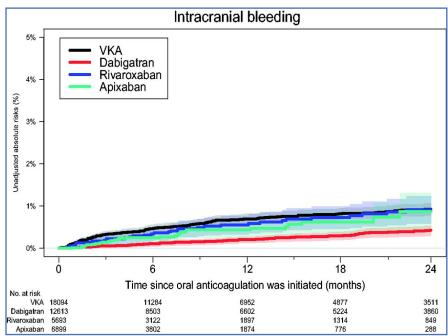
Torben Bjerregaard Larsen,^{1,2} Flemming Skjøth,^{2,3} Peter Brønnum Nielsen,² Jette Nordstrøm Kjældgaard,² Gregory Y H Lip^{2,4}

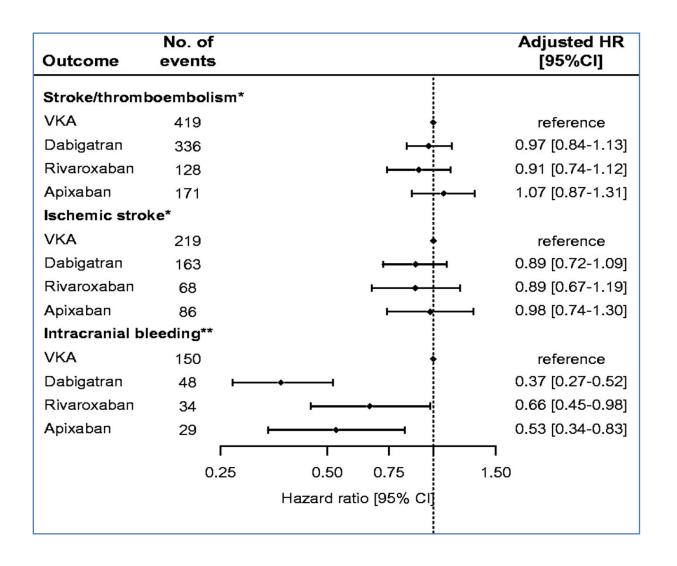




	YKA	Dabigatran	Rivaroxaban	Apixaban	P-value
n (%)	18 094 (41.8)	12 613 (29.1)	5693 (13.2)	6899 (15.9)	
Males (%)	10 265 (56.7)	6938 (55.0)	2838 (49.9)	3439 (49.8)	< 0.001
Age [median (IQR)]	73 (65-80)	71 (65-80)	74 (67-83)	76 (68-84)	< 0.001
Age groups (%)					< 0.001
<65	4005 (22.1)	3053 (24.2)	979 (17.2)	1051 (15.2)	
65-74	6028 (33.3)	4467 (35.4)	1885 (33.1)	2146 (31.1)	
75-84	5671 (31.3)	3507 (27.8)	1656 (29.1)	2156 (31.3)	
≥85	2390 (13.2)	1586 (12.6)	1173 (20.6)	1546 (22.4)	
CHADS ₂ [mean (SD)]	1.54 (1.24)	1.40 (1.19)	1.57 (1.25)	1.66 (1.26)	< 0.001
CHA ₂ DS ₂ -VASc [mean (SD)]	2.89 (1.64)	2.70 (1.58)	2.99 (1.60)	3.11 (1.60)	< 0.001
HAS-BLED [mean (SD)]	2.16 (1.22)	2.00 (1.16)	2.14 (1.15)	2.20 (1.19)	< 0.001

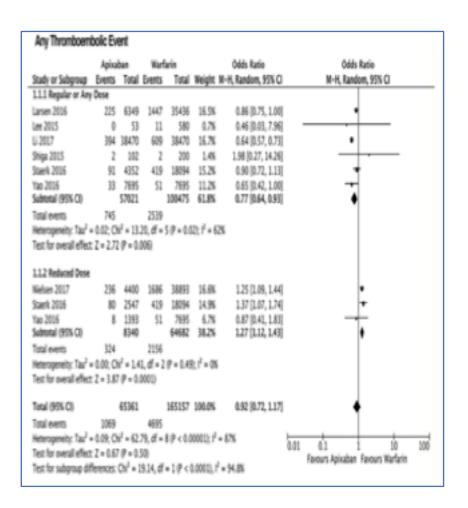


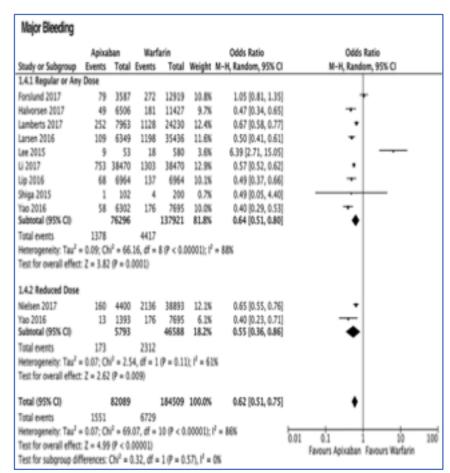




Real-World Use of Apixaban for Stroke Prevention in Atrial Fibrillation


A Systematic Review and Meta-Analysis






Real-World Use of Apixaban for Stroke Prevention in Atrial Fibrillation

A Systematic Review and Meta-Analysis





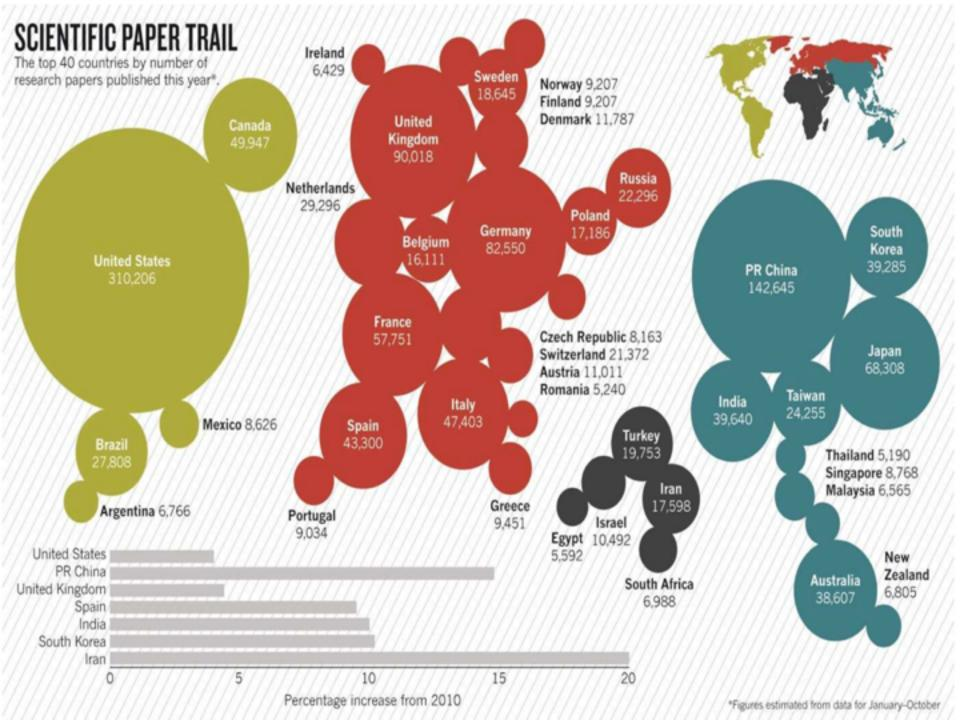
Ragione/i per questi differenti risultati?

a. Differenze nell'analisi

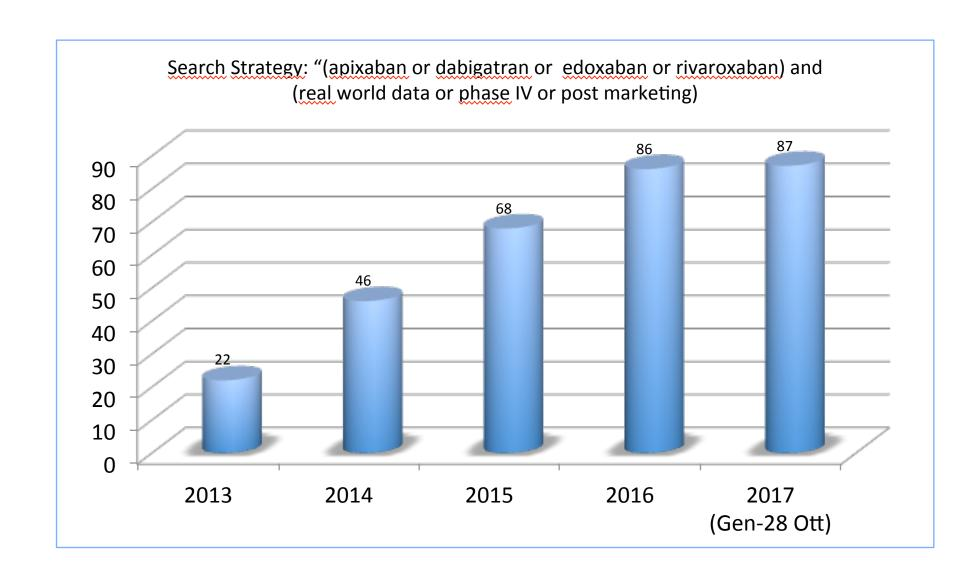
b. Differenze nelle popolazioni

c. Caso

d. Altro



Pubblicazioni "Real World"



Tempo Medio per leggere un articolo scientifico







Minuti

How to Keep Up with the Medical Literature: V. Access by Personal Computer to the Medical Literature

R. BRIAN HAYNES, M.D., Ph.D.; K. ANN McKIBBON, M.L.S.; DOROTHY FITZGERALD, M.L.S.; GORDON H. GUYATT, M.D. MSc: CYNTHIA J. WALKER, M.L.S.: and DAVID L. SADKETT, M.D. M.Sc.Epid.: Hamilton, Ontario, Canada

Access to the medical literature through personal computers is now readily available and can greatly reduce logistical barriers to using recently published journal articles to support clinical decisions. In this article, we describe many of the options available to clinicians who wish to do their own computer searching of MEDLINE, the largest of the electronic services for the biomedical literature. The "bare bones" computer equipment needed includes a terminal or personal computer, a modern and telephone line, and a printer. Access to MEDLINE is then gained through subscribing to any of a burgeoning number of database vendors. A comparison of 17 permutations and combinations of software and vendors shows that the software and vendors vary substantially in efficiency, cost, and ease of use. Direct subscription to MEDLINE is least expensive, PaperChase is the simplest service to use, and Colleague and Medis provide both MEDLINE access plus full-text journals online. Basic search techniques are illustrated for three clinical problems.

IN PREVIOUS ARTICLES in this series, we have discussed critical appraisal of published medical literature (1), methods for regular surveillance of the literature (2), and ways to search the literature to find the best published evidence concerning specific clinical problems (3). In this article, we describe how to gain fingertip access to the medical literature through a personal computer. Let's start with a clinical example.

Your patient, a 23-year-old college student with insulin-dependent diabetes, is developing early signs of retinopathy. She asks whether further retinopathy could be prevented if she were to keep her blood sugar levels under very tight control with an insulin pump. Although you know that insulin pumps can achieve close to normal blood sugar levels, you cannot recall having read anything definitive about their value in slowing or reversing retinopathy.

You excuse yourself from the patient and step into the room that contains your office computer. You interrupt its billing routine and type in four letters that stand for the computer program that connects you with the National Library of Medicine's (NLM) current MEDLINE file (see the Appendix for addresses and telephone numbers for all computer information services mentioned in this article). The system gives you a polite computer welcome, and then you type in the terms disbetic

From the Program for Educational Development, Departments of Clinical Epidemiology and Biocuriories and of Medicine, and the Health Sciences Library, McMaster University Faculty of Health Sciences; Hamilton, Ontario, Canada


retinepathy and insulin infusion systems, MEDLINE replies that 38 articles are classified with both these descriptors. You then type in I and random affocation (the I stands for the first search statement you typed in). MEDLINE replies that just 4 articles meet all three criteria you have indicated (4-7). You ask for a printout of the titles, authors, and abstracts of these articles. The online search time for the session was less than 2 minutes, and the search charge was just \$0.93.

One of the articles (6) that MEDLINE selected is in a recent issue of The New England Journal of Medicine, so you direct your computer to contact the Colleague full-text service of BRS/Sounders and ask for a printout of the complete article. You scan the abstracts of the articles retrieved from the first search and then the methods section of the full-text article as your high-speed printer churns it out. One article reports a trial that is in progress (5), and the others provide the results of controlled trials. The findings of these studies are in accordance. They report greater deterioration in retinal structure in patients treated with infusion pumps, though the studies are small and none reports on major outcomes such as blindness. Thus, although the findings are not definitive, these initial studies give rise to caution.

You return to the patient, whose mild annoyance at having been kept waiting for 10 minutes turns to amused admiration when you hand her a copy of the abstracts and indicate that you do not feel pump therapy has yet shown that it can be helpful in controlling diabetic retinepathy. You inform her that her retinepathy is mild as far as you can discern and that you are referring her to an ophthalmologist for further assessment. You reassure her that there are well-established and effective treatments for retinopathy and that the ophthalmologist will arrange for these should they be required.

Romancing the Literature Electronically

If you think that the clinical scenario just described is far-fetched, then you have not been keeping track of recent developments in user-friendly electronic access to medical information. It is now possible and reasonably straightforward for clinicians (called "end-users" in computer-speak) to retrieve highly pertinent information from huge literature databases in order to support clinical decisions that must be made immediately (that is, in "real time" in computer jargon). For example, two surgeons recently reported consulting the medical literature on line in the midst of an operation (8). One of the surgeons was doing an exploratory laparotomy on a patient with an undiagnosed abdominal mass that proved, on frozen section, to be sclerosing mesenteritis. Not being conversant with this condition, he notified his partner who

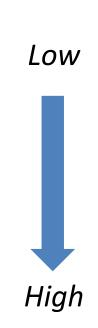






Real-World Evidence

- Real-world evidence is a broad term for many different study designs, including, in order of strength of evidence:
 - Retrospective clinical studies (including case/case series studies)
 - Claims database analyses
 - Prospective registries
 - Phase IV non-interventional studies



Strength of

evidence

MEDICARE

1-800-MEDICARE (1-800-633-4227)

NAME OF BENEFICIARY

JOHN DOE

MEDICARE CLAIM NUMBER

000-00-0000-A

IS ENTITLED TO

HEALTH INSURANCE

SEX

HALE

EFFECTIVE DATE

MEDICAL (PART B) 01-01-2007

HOSPITAL (PART A)

01-01-2007

11/5/2017

What's Medicare? | Medicare.gov

Medicare

Medicare is a federally funded program that provides health insurance for the elderly, patients with end-stage renal disease, and some disabled persons. Among those age 65 years or older, 97% receive Medicare. Almost all Medicare beneficiaries have Part A coverage that includes hospital, skilled-nursing facility, hospice, and some home health care. In addition, 96% of elderly Part A beneficiaries choose to pay a monthly premium to enroll in Part B, which covers physician and outpatient services as well as durable medical equipment. It includes a number of files that have specific billing information within them. Each carrier claim is composed of Current Procedural Terminology codes and an International Classification of Diseases, Ninth Revision (ICD-9), diagnosis code to describe the nature of the billed service. In addition, each bill has the dates of service, reimbursement amount, encrypted provider numbers, and beneficiary demographic data.

Primer on Statistical Interpretation or Methods

3.	Explicitly compare and report the balance in baseline characteristics between treated and untreated subjects. Do not use statistical tests of hypothesis. Use statistical methods that account for the lack of independence induced by matching on the	
	propensity score when estimating the statistical significance of the effect of treatment on outcomes.	

STATISTICS IN MEDICINE

Statist. Med. 2008; 27:2037-2049

Published online 23 November 2007 in Wiley InterScience

(www.interscience.wiley.com) DOI: 10.1002/sim.3150

A critical appraisal of propensity-score matching in the medical literature between 1996 and 2003

Peter C. Austin 1, 2, 3, *, †

¹Institute for Clinical Evaluative Sciences, Toronto, Ont., Canada

²Department of Public Health Sciences, University of Toronto, Toronto, Ont., Canada

³Department of Health Policy, Management and Evaluation, University of Toronto, Toronto, Ont., Canada

SUMMARY

Propensity-score UNIMEASURED VARIABLES?? Ection bias in the estimation of trea UNIMEASURED VARIABLES?? Enterthods include covariate adjustment using the propensity score, stratification on the propensity score, and propensity-score matching. Empirical and theoretical research has demonstrated that matching on the propensity score eliminates a greater proportion of baseline differences between treated and untreated subjects than does stratification on the propensity score. However, the analysis of propensity-score-matched samples requires statistical methods appropriate for matched-pairs data. We critically evaluated 47 articles that were published between 1996 and 2003 in the medical literature and that employed propensity-score matching. We found that only two of the articles reported the balance of baseline characteristics between treated and untreated subjects in the matched sample and used correct statistical methods to assess the degree of imbalance. Thirteen (28 per cent) of the articles explicitly used statistical methods appropriate for the analysis of matched data when estimating the treatment effect and its statistical significance. Common errors included using the log-rank test to compare Kaplan-Meier survival curves in the matched sample, using Cox regression, logistic regression, chi-squared tests, t-tests, and Wilcoxon rank sum tests in the matched sample, thereby failing to account for the matched nature of the data. We provide guidelines for the analysis and reporting of studies that employ propensity-score matching. Copyright © 2007 John Wiley & Sons, Ltd.

KEY WORDS: propensity score; observational studies; matching; systematic review



Independent Central Adjudication Committee (CAC)

RCT

Prospective, non-interventional study

Prospective Registry

Retrospective databases

XANTUS Registry

- ◆ To collect real-life data on adverse events in patients with non-valvular AF treated with rivaroxaban to determine the safety profile of rivaroxaban across the broad range of patient risk profiles encountered in routine clinical practice
 - Primary outcomes: major bleeding (ISTH definition), all-cause mortality, any other adverse events

Population:

Adult patients with non-valvular AF receiving rivaroxaban for stroke/non-CNS systemic embolism prevention, who had provided written informed consent

Rivaroxaban; treatment duration and dose at physician's discretion Data collection at initial visit, hospital discharge (if applicable) and quarterly*

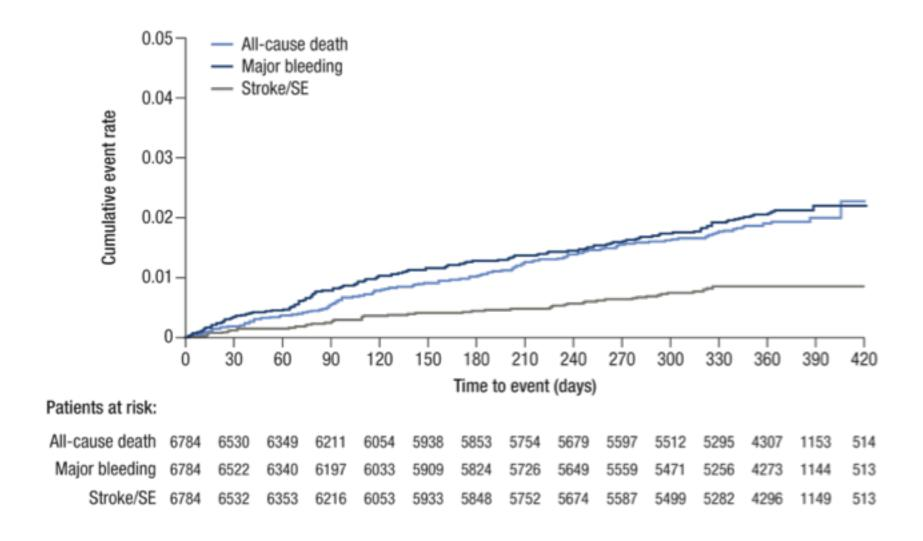
1 year

Prospective, single-arm, observational, non-interventional phase IV study Statistical analyses were descriptive and exploratory in nature

Final visit: 1 year#

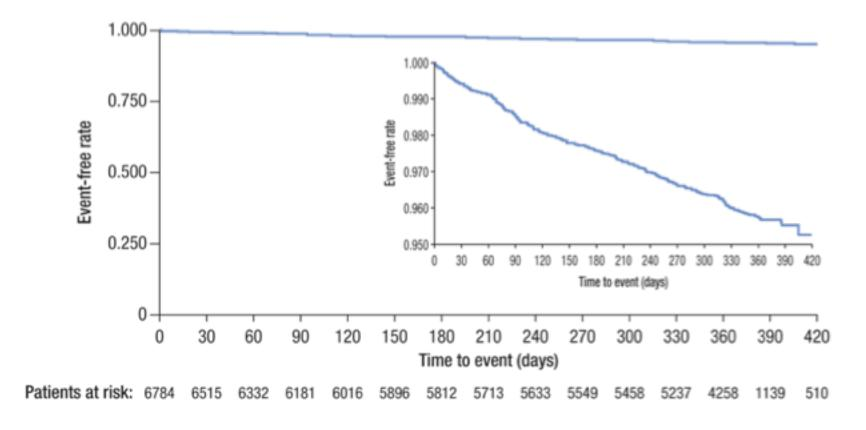
^{*}Exact referral dates for follow-up visits not defined (every 3 months recommended); #for rivaroxaban discontinuation ≤1 year, observation period ends 30 days after last dose. Observational design means no interference with clinical practice was allowed

Cumulative Rates (Kaplan–Meier) for Treatment-Emergent Primary Outcomes



Event-Free Rate (Kaplan–Meier) for Treatment-Emergent Primary Outcomes

◆ In total, 6522 (96.1%) patients did not experience any of the outcomes of treatment-emergent all-cause death, major bleeding or stroke/SE

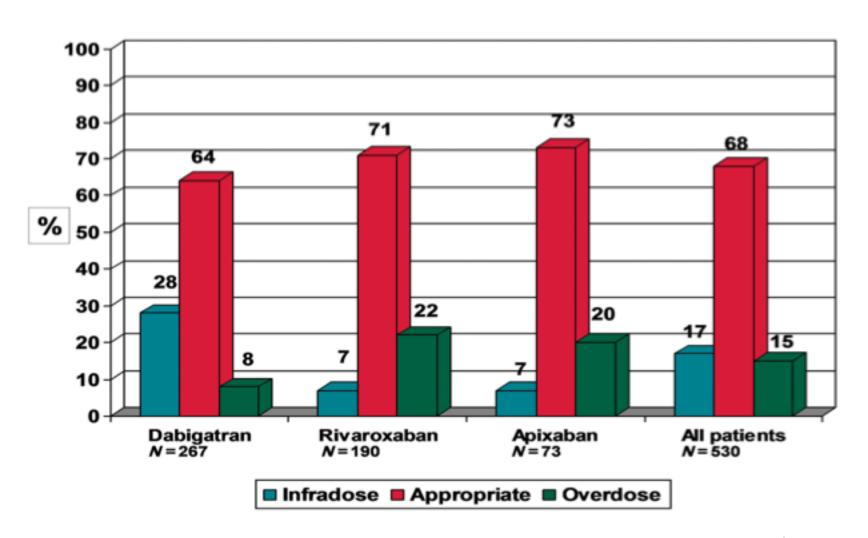


ETNA-AF Registry

	ETNA-AF EU w/o Italy [9.962]	ITALY [3.512]
Gender: - male - female	57.9% 42.1%	53.6% 46.4%
Age [yrs] Mean (SD)	73.1 (9.50)	75.0 (9.43)
Weight [kg] Mean (SD)	82.8 (17.75)	76.2 (15.31)
BMI [kg/m²] Mean (SD)	28.5 (5.27)	27.1 (4.71)

	ENGAGE AF	
Age (mean) [IQR]	72 (64-78)	

Inappropriate doses of direct oral anticoagulants in real-world clinical practice



Inappropriate doses of direct oral anticoagulants in real-world clinical practice

Variable	Odds ratio	95% confidence interval	P-value
Factors associated with inappropriately low	dose of direct anticoagulants		
Age	0.97	0.94-1.00	0.022
CHADS ₂ score	0.73	0.58-0.92	0.008
Body mass index	1.07	1.02-1.13	0.008
Direct anticoagulant			
Dabigatran	1 (reference)		
Apixaban	0.19	0.07-0.50	0.001
Rivaroxaban	0.20	0.10-0.37	< 0.001
Factors associated with inappropriately high	dose of direct anticoagulants		
Charlson comorbidity index	0.62	0.45-0.85	0.003
CHA ₂ DS ₂ -VASc score	1.68	1.36-2.08	< 0.001
Hypertrophic cardiomyopathy	5.82	1.36-24.97	0.018
Aortic valvular disease	4.40	1.37-14.14	0.013
Aldosterone antagonists	2.41	1.10-5.28	0.028
Angiotensin receptor blockers	0.52	0.29-0.91	0.022
Antiplatelet agents	3.49	1.73-7.06	< 0.001
Direct anticoagulant			
Dabigatran	1 (reference)		
Apixaban	3.10	1.42-6.78	0.005
Rivaroxaban	2.91	1.58-5.37	0.001

Take home messages

✓ Beneficio Clinico netto dei DOACs vs AVK nei trials randomizzati e controllati

✓ Safety confermata anche nel mondo reale

✓ Attenzione alla qualità degli studi! (utilità dei confronti?)

✓ Attenzione alle dosi!